

Farabaugh Engineering and Testing Inc.

Project No. T260-15

Report Date: September 14, 2015

Total Pages: 8 (inclusive)

Revision Date: Revised November 11, 2022

PERFORMANCE TEST REPORT


ASTM E-283-04 AIR LEAKAGE TEST ASTM E331-00 WATER PENETRATION TEST

ON

PRECISION SERIES - HIGHLINE & BOXRIB WALL PANELS

FOR

PETERSEN ALUMINUM CORP. 10551 PAC ROAD **TYLER, TX. 75707**



DANIEL G. FARABAUGH, P.E. 255 Saunders Station Rd Trafford, PA 15085 412-373-9238

Prepared by:

mahan

Paul G. Farabaugh

DADE COUNTY

ACCREDITED



FLORIDA ACCREDITED LABORATORY & QC ENTITY

412-751-4001

Farabaugh Engineering and Testing, Inc.

MIAMIDADE

401 Wide Drive, McKeesport, PA 15135 WWW.FETLABS.com

AAMA

Approved by:

Daniel G. Farabaugh

Purpose

The purpose of this test is to establish air and water infiltration rates on the test specimen mockup in accordance with the referenced test standards and as provided herein.

Referenced Test Standards

- ASTM E 283-04 "Standard Test Method for Determining Rate of Air Leakage Through Exterior Windows, Curtain Walls, and Doors Under Specified Pressure Differences Across the Specimen"
- ASTM E 331-00 "Standard Test Method for Water Penetration of Exterior Windows, Skylights, Doors and Curtain Walls by Uniform Static Air Pressure Difference"

Test Specimen

Manufacturer: Petersen Aluminum 10551 PAC Rd. Tyler, TX. 75707

Panel Series: Precision Series – Highline & Box Rib Wall Panels

Panel Tested: HWP 12-B Wall Panel, 12"(nominal) Panel Width, 24 Ga. Steel

Panel Clip 20 ga. x 2.5" wide clip.

Test Specimen

The test specimen consisted of a HWP Precision Series Panel (12" wide x 24ga.) mock-up. The mock-up measured 8'-0" wide x 8'-0" high which consisted of a 8 panel high system with support spacing of 1' - 4" o.c. The mock-up consisted of 18 ga. supports with 5/8" plywood, waterproof underlayment and 24 ga. panels. The 18 ga. supports were spaced at 1'-4" o.c. attached to a top and bottom 18 ga. support. The plywood was 5/8" thick' plywood sheets attached with #14 - 13 X 2" long flat head self drilling fasteners into the 18 ga. supports. The fasteners for the plywood were at 6" o.c. on each vertical supports and horizontal supports. A layer of Grace Ice and Water Shield (waterproof underlayment) covered the plywood and the perimeter was sealed with silicone sealant. The 24 ga. panels were then installed horizontally using a 20 ga clips spaced at 2'-0" o.c.. The clip fasteners were (2) #14 - 13 x 2" long flat head concealor fasteners . The starter panel and final panel was attached with #10 - 14 x 1-1/2" long high low fasteners spaced at approximately 2'-0" o.c. The exposed screw heads were sealed with silicone sealant. See attached drawing for specimen details.

HWP PRECISION SERIES

HWP 12-B WALL PANEL MOCK-UP <u>TEST RESULTS</u>

Date: 9/11/15

Ambient Temperature = 80 deg. F

Barometric Pressure = 29.88"Hg

| AIR LEAKAGE TEST | | | | | |
|------------------|--|--|--|--|--|
| TOTAL AIR | AIR INFILTRATION | AIR INFILTRATION | | | |
| LEAKAGE RATE | RATE | RATE | | | |
| (CFM) | (CFM/SF) | (CFM/LF) | | | |
| 0.000 | 0.000 | 0.000 | | | |
| 0.000 | 0.000 | 0.000 | | | |
| 0.0042 | 0.00006 | 0.00008 | | | |
| | TOTAL AIR LEAKAGE RATE (CFM) 0.000 0.000 | TOTAL AIR AIR INFILTRATION LEAKAGE RATE RATE (CFM) (CFM/SF) 0.000 0.000 0.000 0.000 0.0042 0.00006 | | | |

ASTM E-283-04

Based on64 sq.ft. and 56 lineal feet

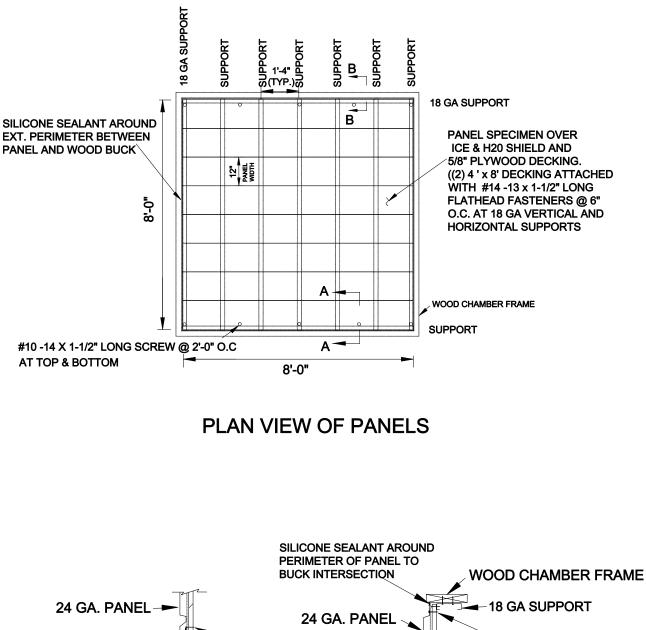
ASTM E-331-00 WATER PENETRATION TEST

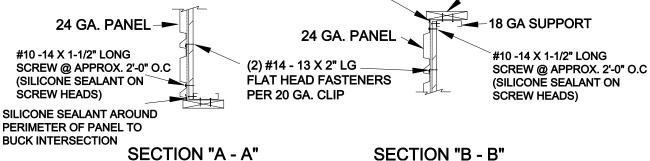
| TEST | WATER | TEST | RESULTS |
|----------|------------|----------|---------------------------|
| PRESSURE | SPRAY RATE | DURATION | |
| (PSF) | GAL/SF/HR | (MIN) | |
| 6.24 | 5 | 15 | PASS - NO VISIBLE LEAKAGE |
| 12.00 | 5 | 15 | PASS - NO VISIBLE LEAKAGE |
| 20.00 | 5 | 15 | PASS - NO VISIBLE LEAKAGE |

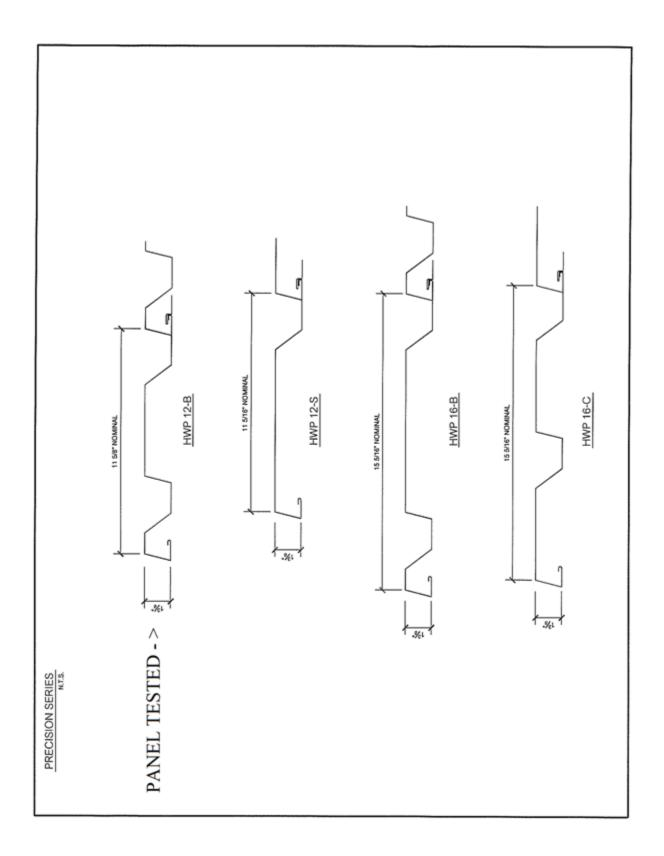
NOTE: MOCK-UP WAS IN HORIZONTAL POSITION FOR THE PANELS.

Results

Upon completion of the pressures noted above there were no noticeable failures of the specimen







BOX RIB WALL PANELS

Box Rib 1



Box Rib 2



Box Rib 3



Box Rib 4



AVAILABLE WITH OR WITHOUT CLIP



