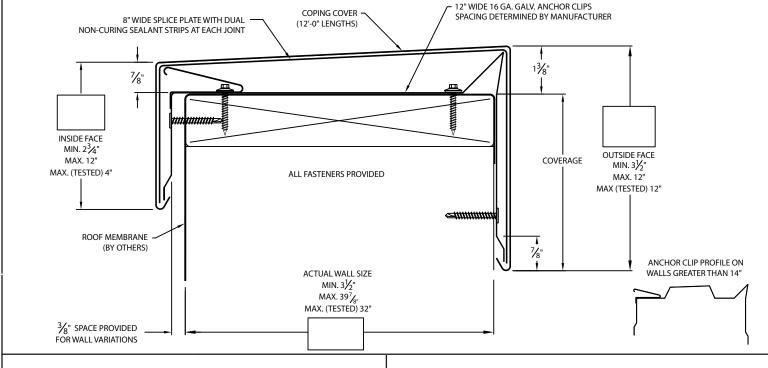


PAC-TITE GOLD COPING

TAPERED

MIAMI-DADE COUNTY



APPROVALS*

ANSI/SPRI/FM 4435/ES-1 Test Pressures listed in notes



MATERIAL*

- ☐ 24 Ga. Galv. Steel 22 Ga. Galv. Steel
- ☐.040" Aluminum
- ☐ .050" Aluminum ☐.063" Aluminum
- Substrate: (For Top Fasteners) If substrate is not

Finish:

□ Wood given, wood fasteners ☐ Masonry will be provided.

Color: _____

□ OTHER: _____ ☐ Metal

QUANTITIES

Lineal Feet (12'-0" Lengths)

_____ Outside Miter (90°)

Inside Miter (90°)

Right Endcaps

Left Endcaps

Accessory Type*: ☐ Quicklock (Default) ☐ Welded (Surcharge)

_____ Right Endwall Flashing (Coping Version)

Left Endwall Flashing (Coping Version)

Right Endwall Flashing (Splice Plate Version)

Left Endwall Flashing (Splice Plate Version)

* NOTES

- Oil canning can occur on larger face heights and wall widths; recommend 22 Ga.,.050" or .063" Aluminum for face height over 8" or wall width over 12".
- 24 ga. Galv and .040" Aluminum coping covers available for wall sizes of 3.5" to 24" ONLY
- Unless otherwise noted, fabrication of miters and accessories are furnished standard utilizing a non-penetrating quicklock joint, then factory sealed watertight.
- Welded accessories require a minimum material thickness of .050" Aluminum
- For non-90 miters, see separate print approval
- Product should be installed per provided installation instructions
- ANSI/SPRI/FM 4435/ES-1 test pressures up to 297 psf (Horizontal) and 513 psf (Vertical)

PROJECT INFO

Project Name:
Architect:
Roofing Contractor:

Project Type:

By selecting this box yo confirmed that dimensionare correct. All				
products will be installed in strict accordance with	SHT# _1	l	of_	2

Date:	Petersen Aluminum
	Date:

printed instructions.

Corporation Phone: 800-323-1960 Fax: 800-722-7150 www.pac-clad.com

e-mail: info@pac-clad.com

JJC DRN BY: CKD BY: _

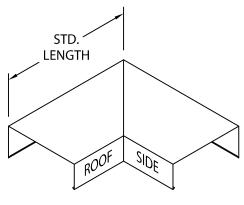
DATE: 12/9/22

DWG #: 41011-33127

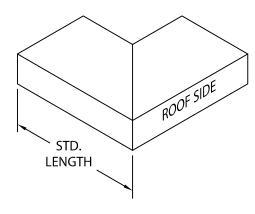


PAC-TITE GOLD COPING

STANDARD ACCESSORIES

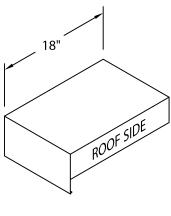


OUTSIDE MITER

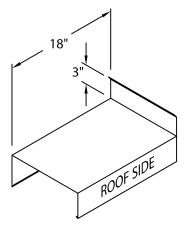


INSIDE MITER

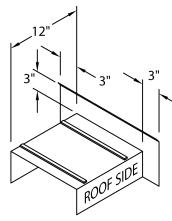
MITER STANDARD LEG LENGTH:
WALL SIZE + 10 1/8"= LENGTH



ENDCAP (LEFT HAND SHOWN)



ENDWALL FLASHING
COPING VERSION
(RIGHT HAND SHOWN)



ENDWALL FLASHING
SPLICE PLATE VERSION
(RIGHT HAND SHOWN)
(AVAILABLE ONLY IN
.040" WELDED, PAINTED
TO MATCH COPING)

NOTES

Additional accessories are available including:

- Transition Miters
- Straight Transition Miters
- "T" Miters
- "Z" Miters
- Step-up Miters
- Peak / Valley Miters
- Pilaster Caps
- Radius Coping
- Arched Coping

For additional accessory requirements, attach sketches or call manufacturer for assistance.

n

DRN BY: ____JJC

CKD BY: M

SHT# 2 of 2

DATE: _ **12/9/22**

DWG #: 41011-33127

REV: _____C

Petersen Aluminum Corporation

Phone: 800-323-1960 Fax: 800-722-7150 www.pac-clad.com e-mail: info@pac-clad.com