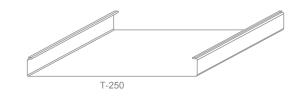
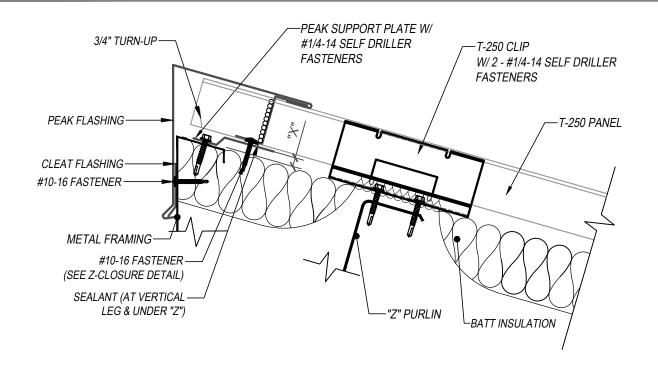


T-250 - OPEN FRAMING SUBSTRATE DETAILS **PFAK**



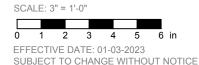
KEYNOTES:

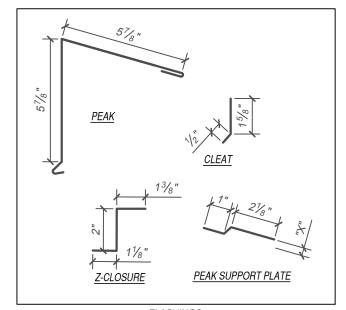
- TRIM FASTENERS ARE SELF-TAPPING PANCAKE HEAD
 AND MUST BE INSTALLED IN A STAGGERED PATTERN
- CLIP FASTENERS MUST PENETRATE TOP FLANGE OF "Z"
- PURLIN SUBSTRATE BY 5/8" MINIMUM THREAD LENGTH
 CLIP SPACING VARIES BASED ON PROJECT SPECIFIC
 LOADS AND/OR LOCAL BUILDING CODES



NOTES:

1. ALL Z-CLOSURES ARE TO BE SET IN SEALANT AND SEALED UP THE VERTICAL LEG. 2."X" DIMENSION 3/8" SPACING FOR LOW FLOATING SYSTEM TO ACCOMMODATE UP TO 3" BATT INSULATION, 1" SPACING FOR HIGH FLOATING SYSTEM TO ACCOMMODATE BATT INSULATION AND/OR THERMAL BLOCK.





FLASHINGS

DISCLAIMER: DETAIL SHOWN FOR ILLUSTRATION PURPOSES ONLY. ACTUAL PROJECT DETAIL MAY VARY

SALES@PETERSENMAIL.COM

PETERSEN ALUMINUM CORPORATION - PAC-CLAD.COM