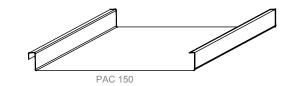


PAC 150 - METAL DECK / ISO SUBSTRATE DETAILS **PEAK**

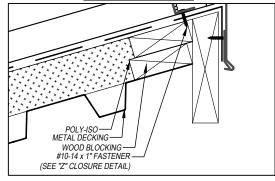
(1/2 RIDGE - HIGH PEAK SIDE)

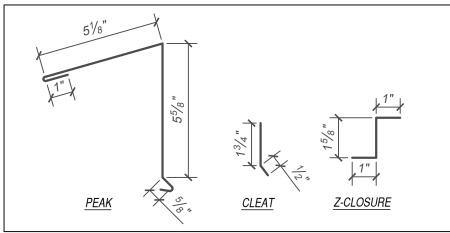


KEYNOTES:

- TRIM FASTENERS ARE SELF-TAPPING PANCAKE HEAD AND MUST BE INSTALLED IN A STAGGERED PATTERN
- CLIP FASTENERS MUST PENETRATE TOP FLUTE OF METAL DECK SUBSTRATE BY 5/8" MINIMUM THREAD LENGTH
- FASTENER SPACING VARIES BASED ON PROJECT SPECIFIC LOADS AND/OR LOCAL BUILDING CODES

WOOD BLOCKING OPTION





FLASHINGS

DISCLAIMER: DETAIL SHOWN FOR ILLUSTRATION PURPOSES ONLY, ACTUAL PROJECT DETAIL MAY VARY

SEALANT (AT VERTICAL LEG & UNDER "Z") SUPPORT PLATE FASTENED W/ #14-13 FASTENERS PAC 150 PANEL #10-13 x 5/8" GP FASTENER 22 GA. CLEAT #10-16 x 1"GP FASTENER (SEE "Z"CLOSURE DETAIL)

-PAC-CLAD HT UNDERLAYMENT

(HIGH TEMP)

0 1 2 3 4 5 6 in

SCALE: 3" = 1'-0"

EFFECTIVE DATE: 01-03-2023 SUBJECT TO CHANGE WITHOUT NOTICE

PETERSEN ALUMINUM CORPORATION - PAC-CLAD.COM

HQ: 1005 Tonne Road Elk Grove Village, IL 60007 P: 800-PAC-CLAD F: 800-722-7150 9060 Junction Drive Annapolis Junction, MD 20701 P: 800-344-1400 F: 301-953-7627

SALES@PETERSENMAIL.COM

10551 PAC Road Tyler, TX 75707 P: 800-441-8661 F: 903-581-8592 102 Northpoint Parkway Acworth, GA 30102 P: 800-272-4482 F: 770-420-2533

1800 S. 7th Ave., Suite 130 Phoenix, AZ 85007 P: 833-750-1935 F: 602-254-6504 9817 233rd Ave. E, Suite A Bonney Lake, WA 98391 P: 253-501-2450 F: N/A